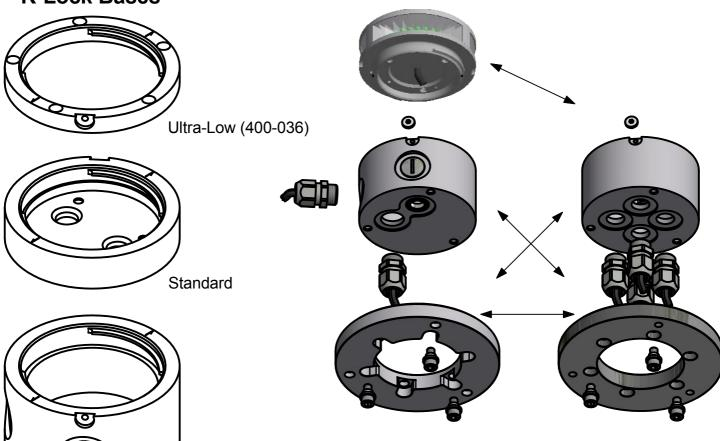


Mounting options and installation visualization for:

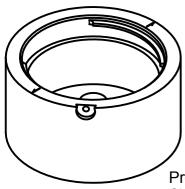
K-Lock Mounting System & Professional Series

K-Lock is a twist-lock system that connects a horizontal mounted light and a base together with a 1/4-turn. The assembly is then secured with a stainless set-screw and is waterproof to 50 meters of immersion

K-Lock Bases

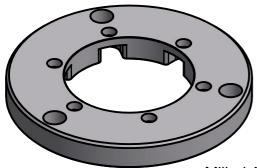


Pro-Mount (400-034) Glands side & bottom



Pro-Mount (400-035) Glands only bottom

Bases Plates



Milled Aluminium (400-401)

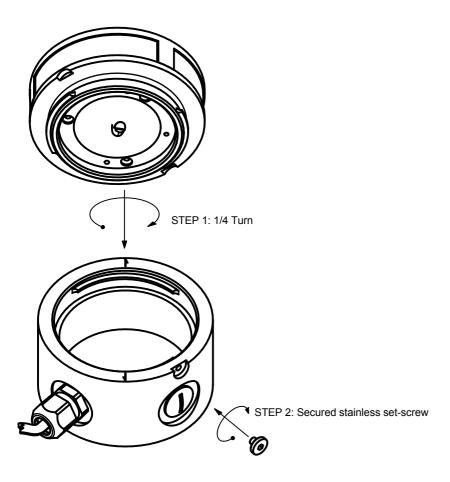


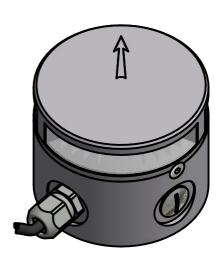
HDPE Plastic (400-404)

Possibilities of combination



K-Lock is a twist-lock system that connects a horizontal mounted light and a base together with a 1/4-turn. The assembly is then secured with a stainless set-screw and is waterproof to 50 meters of immersion





K-LOCK ASSEMBLY STEPS K-LOCK FINISHED ASSEMBLY

		Standard (Original) Series					
Part No.	Vessel Size =	<12m	<20m	<50m		≥50m	
	Light Types = Base Types =	All	All	All*	Mast Head	All*	Mast Head
STD	Standard HDPE Base	Std	Std	Std	N/A	Alt	N/A
400-036	Ultra-Low ¹	Opt	Opt	Opt	N/A	Opt	N/A
400-034	Pro-Mount (Side & Bottom Glands, 2 ea.) ¹	Opt	Opt	Opt	Std	Std	Std
400-035	Pro-Mount (Bottom only Glands, 4 max) ¹	Opt	Opt	Opt	Alt	Alt	Alt
400-404	Baseplate - Round Plastic ²	Opt⁴	Opt⁴	Opt⁴	Std	Std	Std
400-401	Baseplate - Round ^{1 2}	Opt	Opt	Opt	Opt	Opt	Opt
400-402	Baseplate - Square Adapter for AQS 55 1 2	Opt	Opt	Opt	Opt	Opt	Opt
400-403	Baseplate - Square Adapter for AQS 70 1 2	Opt	Opt	Opt	Opt	Opt	Opt

All Series				
<50m & ≥50m				
Stacked Doubles³				
N/A				
N/A				
Alt				
Std				
Std				
Opt				
Opt				
Opt				

Pro-Series					
<50m 8	<50m & ≥50m				
All*	Mast Head				
N/A	N/A				
N/A	N/A Std				
Std					
Alt	Alt				
Std	Std				
Opt	Opt				
Opt	Opt				
Opt	Opt				



^{*} All Navigation and Signal Lights except Masthead Lights

¹ Milled Aluminium anodized in Black or Silver ² Compatible with Pro-Mounts only

³ Stacked Doubles = Any fixture with 4 lights (typically a Double Anchor light stacked on a Double Masthead light)
⁴ A Plastic Base Plate is provided Std when the Pro-Mount Option is requested
Alt = can be provided as Standard upon request

PROFESSIONAL SERIES

TRIM PACKAGE

In addition to Lopolight's standard high quality IP68 Construction, Rugged Electronics, K-Lock¹ Base and 5 year warranty, the Professional Series comes complete with:

Pro-finish: Anodized 50 micron Black Hard-coat

Pro-Mount: 52.5 mm high Machined Aluminium Base with:

- Wiring Ports on the Bottom & Side (as Show)
- Alternate Base with 4 Wiring Ports on the Bottom
- Nickel Plated Brass Wiring Glands² and Blanking Caps with O-ring Seals
- Black Plastic (HDPE) Base Plate for optional mounting scenarios

Pro-connect: 5-Pin 90° Screw-closed Internal Terminal Block (only two pins are used for typical installation)

Extended Lifecycle: 100.000 hrs per installantion

- ¹ **K-Lock Base:** A twist-lock system that connects the LED light and a base together with a 1/4-turn and then secured with a stainless set-screw.
- ² Wiring Requirements: 2-conductor (line & ground) cable of the samllest gauge acceptable by class. Shielded cable is highly recommended. Glands will accept cable diameters between:

7mm to 13mm for vessels < 50m 9mm to 17mm for vessels > 50m

